# **Utility Forecast Presentation**



# **Agenda**

FY 2022-2023 Budget Process Overview **Growth Forecasts**  Solid Waste Water Wastewater Electric Next Steps



## FY 2023-24 Budget Cycle



January Budget Kickoff



March-May
Budget
Development
and Planning



June-July
City Council
Budget
Presentations



August
Budget
Workshop



September
Public
Hearings



September Adopt Budget and Rates





# **Utility Forecasts**

## **Financial Assumptions**

#### **All Utilities**

Hunter/Cole Development accounted for starting in FY 2024

#### **Solid Waste**

• Forecast is based on customer counts, tonnage, and service frequency

#### Water/Wastewater

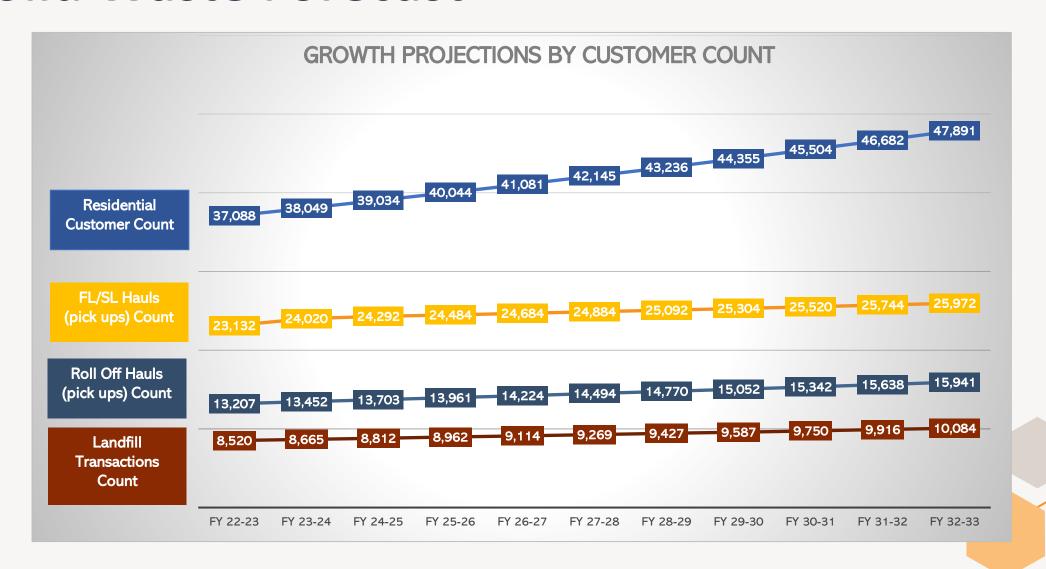
- Volume-based forecast
- Continue to seek alternative funding sources
- Lake Ray Roberts plant expansion accounted for starting in 2024

#### **Electric**

Forecast is based on retail sales (MWH – Megawatt-hour)

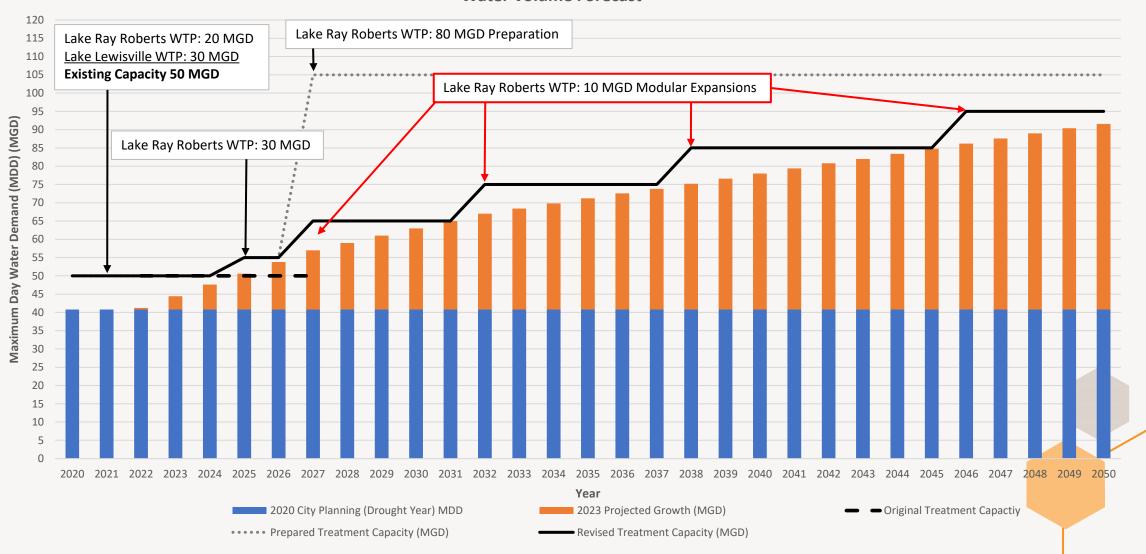


## **Solid Waste Forecast**



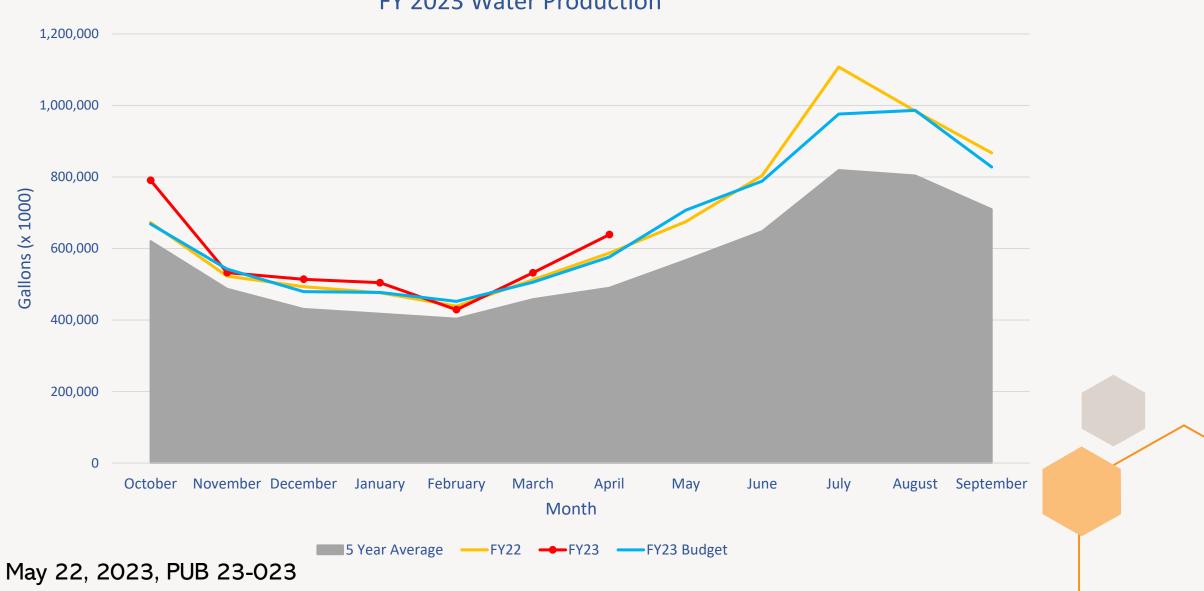
#### Water & Wastewater Forecast

#### **Water Volume Forecast**



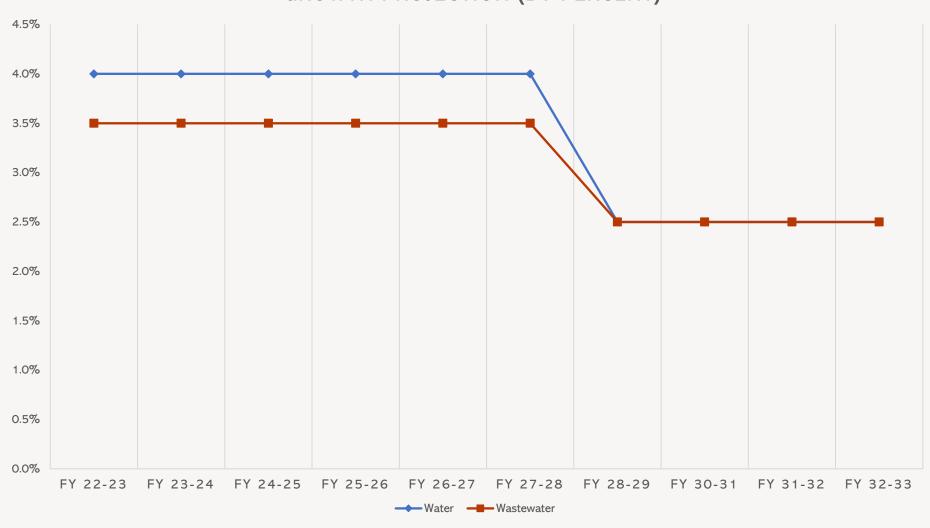
### **Water Production**





## **Water Demand**





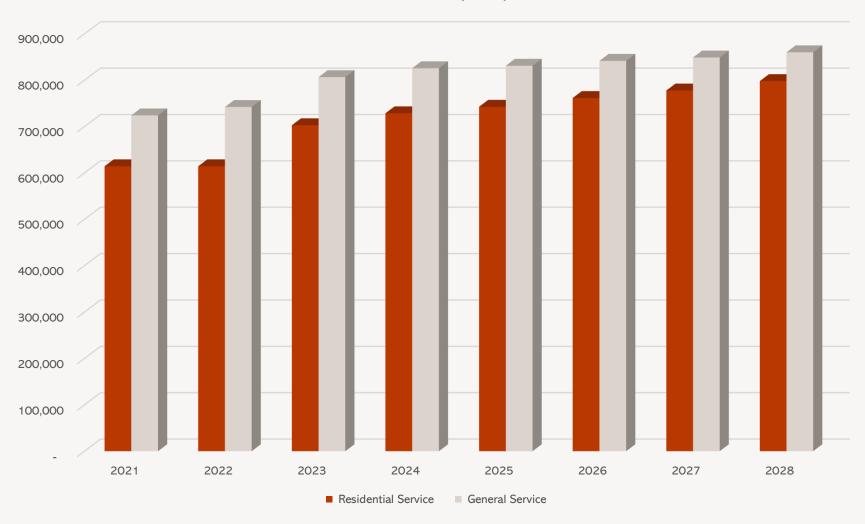
## **Electric Forecast – Retail Sales**

Year	Residential Service	General Service
2021	614,366	724,145
2022	641,738 718,207	
2023	702,882	806,664
2024	728,664 825,809	
2025	742,669 831,176	
2026	761,617 841,749	
2027	777,824 848,941	
2028	798,064 860,177	



## **Electric Forecast**

Retail Sales (MWh)



# **Next Steps**

Date	Body	Action
June 12, 2023	PUB	Utility Budgets & Rates Work Session
June 26, 2023	PUB	Utility Budgets & Rates Follow-Up
July 18, 2023	City Council	Utility Budgets & Rates Work Session
July 24, 2023	PUB	Utility Budgets & Rates Approval
July 25, 2023	City Council	Utility Budgets & Rates Follow-Up
August 5, 2023	City Council	Budget Workshop
September 19, 2023	City Council	Public Hearings
September 26, 2023	City Council	Budget Adoption

